Principles of municipal waste management in Finland and their applications in Helsinki ja Tampere Regions

FORUM OF MUNICIPALITIES November 28, 2014, Tallinn, Estonia

Simo Isoaho
Senior Advisor

JLY – Finnish Solid Waste Association

CONTENT

THREE KEY DEFINITIONS

PRINCIPLES APPLIED IN MUNICIPAL WASTE MANAGEMENT

MUNICIPAL OBLIGATIONS IN WASTE MANAGEMENT

CURRENT KEY DRIVERS

WASTE TO ENERGY 2014

MIXED MUNICIPAL WASTE – WHY INCINERATION AND NOT SOLID RECOVERED FUEL (SRF)?

HELSINKI REGION ENVIRONMENTAL SERVICES AUTHORITY (HSY) AND PIRKANMAAN JÄTEHUOLTO OY (PJH)

RECEPTION OF WASTE SORTS

TREATMENT FACILITIES AND EXTERNAL SERVICES

LOGISTICS - COLLECTION, PICK UP AND TRANSPORT

JLY - FINNISH SOLID WASTE ASSOCIATION

THREE KEY DEFINITIONS

The Finnish definition on municipal waste

Municipal waste means waste generated in permanent dwellings, holiday homes, residential homes and other forms of dwelling, including sludge in cesspools and septic tanks, as well as waste comparable in its nature to household waste generated by administrative, service, business and industrial activities. (The Finnish Waste Act 646/2011)

The definition on waste management for operational arrangements

Waste management means the collection, transport, recovery and disposal of waste, including monitoring and supervision of such operations and the aftercare of disposal sites, and actions taken as a broker. (The Finnish Waste Act 646/2011)

The definition on waste management for political regulation purposes

Waste management means common responsibility to take care of **consequences**, i.e. wastes, of production and consumption in purpose **to protect health and environment**, and **within this context** to use and save effectively natural resources.

- ➤ In the Finnish Waste Act (646/2011), this most important issue, i.e. the reason and the right of political regulation on wastes, is expressed in the first paragraph. Already in 1977, the Finnish parliament declared: waste management is so important issue that it cannot be left only on "shoulders" and willingness of individuals for fulfilling societal health and environment health and environment security.
- > This definition has very often been ignored in debate in connection to commercial interests.
- > There are no consequences without primary activities, this is why sound national economies cannot largely be based on capital revenues created in waste business.

PRINCIPLES APPLIED IN MUNICIPAL WASTE MANAGEMENT

Organization view

- > Municipalities must always have the final responsibility on municipal waste management.
- > Primary duty of municipal waste management is to guarantee high standard protection of health and environment.
- Municipal waste management must be fully visible for authority and citizen supervision and control.
- Municipal operators will work on not-for-profit basis (waste management fees for inhabitants are comparable to tax revenues).
- > Municipalities must have supervision and control on the municipal waste management economy and effects of its implementation.
- > Service purchases from commercial sector must be based on visible tender competition and done only, if the market offer makes competition sound and fair.
 - > Long term (over 5 years) and whole service contracts do not fit well with these principles above, in addition, landfills require aftercare of several decades.
- Producer responsibility
 - > Focus must be in recycling, not in energy recovery.

Operational view

- > Pre-cautionary principle
- > Environmental permit duty
- > Duty to be aware of waste characteristics and amount
- > Proximity and self-sufficiency principle
- > Nominally free of charge services of hazardous waste sorts for citizens
- ➤ Waste hierarchy and related recycling and recovery targets

Municipal obligations in waste management

Municipal waste management authority:

- Municipal waste tariffs
- Municipal waste management orders
- Decisions on exemptions
- Transport system decisions
- Supervision of obligation to belong to the waste management system

Municipal Waste Management organizer:

- General education and communication
- Hazardous waste management
- Collection and transport services
- Treatment (recovery, disposal) services
- Collection services for producer responsibility organizations



Municipal and regional environment authorities

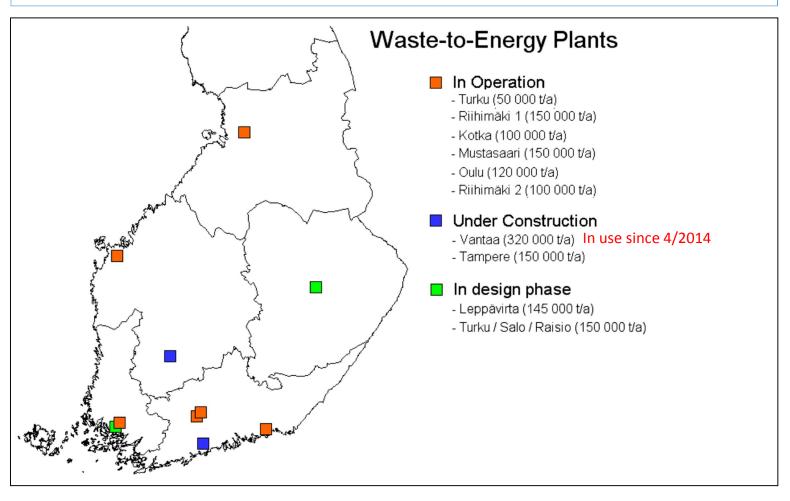
- Supervision
- Waste permits to operations

CURRENT KEY DRIVERS

- 50% recycling rate for MSW by 2016
 - Extended producer responsibility regulations, packages
 - National Waste Plan for 2016
 - EU Waste Framework Directive in the background
- Landfill restrictions (almost a ban) for organic matter from 1.1.2016 onwards
 - Criteria for organic carbon, TOC 10 %
 - For all type of wastes (for construction and demolition 1.1.2020 ->)
 - No direct landfilling of MSW possible
 - EU Landfill Directive in the background
- Health protection
 - Infectious wastes
 - Epidemic crisis

12.3.2014 6

Waste to Energy 2014



12.3.2014 7

MIXED MUNICIPAL WASTE – WHY INCINERATION AND NOT SOLID RECOVERED FUEL (SRF)?

- Mechanical Biological Treatment (MBT)- procedure experiences (Tampere and Forssa) since mid of 1990's to mid of 2000's can be concluded as follows;
 - > SRF quality variation was to big one, particularly in salt concentration in terms of corrosion risk in conventional power plants.
 - > Rejects from SRF processing for composting contained so much impurities, which made possible to utilize the composting output only as the cover layers of landfills to be closed. A close of landfills cannot continue for ever.
 - > Why to put energy consumption and economic efforts for gaining SRF, if the same allover result at the level of whole waste management system entity can be achieved with lower costs?
- Every country needs an infrastructure for health protection
 - ➤ Health and social care sectors generate wastes, which owe a risk for societal epidemics. All societies in the world should have organized a system to minimize these risks. There are always diseases to be cured and risks for epidemic situations (e,g. Ebola) and these kinds of risks are higher than ever earlier.
 - "Fire is best societal "medicine".
- ❖ Incineration plants make possible to use miscellaneous and low grade fuels.
 - > In political and/or natural crisis situations, incineration plants make possible to guarantee a basic energy production.
- ❖ New political regulations
 - > Targets for gaining material more for recycling.
 - > Landfill restrictions of organic matter.

Helsinki Region Environmental Services Authority (HSY) and Pirkanmaan Jätehuolto Oy (PJH)

Basic information	HSY	РЈН	
Type of organisation	Alliance of municipalities, includes in a role of the waste authority	Publicly owned not-for profit company	
Owners	Helsinki, Vantaa, Espoo, Kauniainen	Tampere and 16 other municipalities	
Management region population	1 128 515 (20,8 %)	426 391 (7,9 %)	
Management region land surface area, km2	791 (0,24 %) 1427 persons/km2	11 630 (3,4 %) 36,7 persons/km2	
Decision making body	Gov board, 14 members, politicians	Gov board, 9 members, politicians + municipal officials	
Turnover 2013	110 M€	38,8 M€	
Payments to commercial logistic contractors 2013	17,1 M€	7,5 M€	
Number of staff	130	62	
Number of clients 2013	76 000	61 421 + 42954	

RECEPTION OF WASTE SORTS

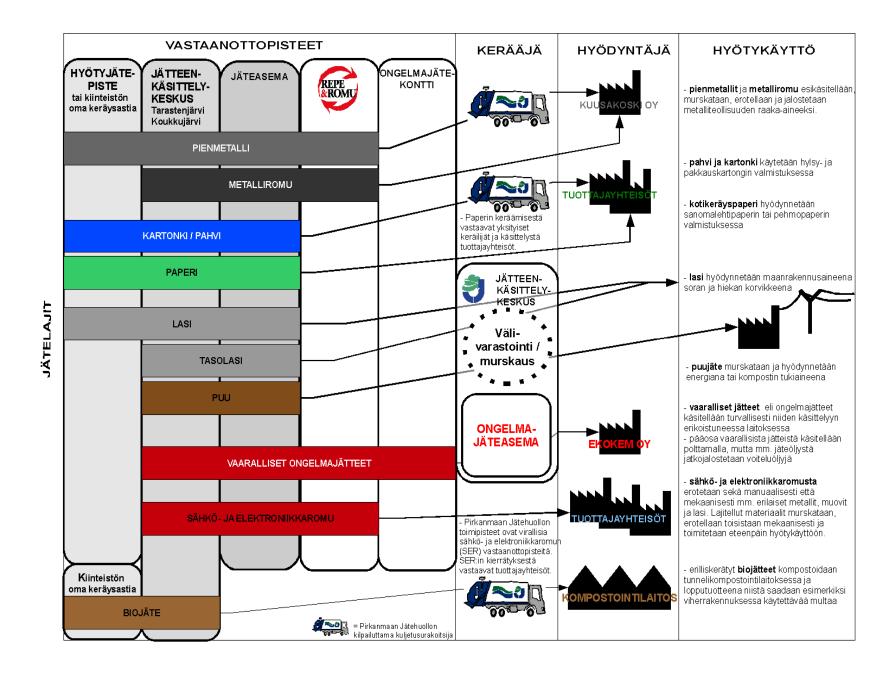
Receptions of waste sorts	HSY Waste sorts	HSY [t/year]	PJH Waste sorts	PJH [t/year]
Door to door pick up	Mixed waste Bio waste Glass, small metal scrap and cardboard reception was started in the end of 2013	189 500 38 800	Mixed waste Bio waste Glass, small metal scrap and cardboard reception on the voluntary basis.	84 009 13 164
Drop off sites and manned waste stations (wastes for recycling) Number of drop off sites: HSY 131 pcs, PJH 254 pcs	Glass Metal scrap WEEE Wood Cardboard Energy waste	1 950 3 482 4 268 16 928 1 800 1 270	Glass Metal scrap Plastic, still in experiment phase WEEE Wood Cardboard	1319 3867 200 3 226 4987 4718
Manned waste stations HSY/5pcs, PJH 21 pcs	Hazardous waste sorts Mixed waste	754 32 435	Hazardous waste sorts	1324
Waste treatment centres	Slightly contaminated soil Strongly contaminated soil Reclaimable soil Construction and demolition waste Bio waste, industrial Hazardous waste sorts	16 152 5 700 68 106 134 325 14 155 5948	Reclaimable and slightly contaminated soil Ash and inert material Special waste Mixed waste, industrial Bio waste, industrial Sewage sludge Energy waste De-inking waste	154 898 29 960 11 535 38556 10 630 28 249 14 484 39 955
Other operators	Pharmaceuticals, batteries, car lubricants, wastepaper		Pharmaceuticals, batteries, car lubricants, wastepaper	

TREATMENT FACILITIES AND EXTERNAL SERVICES

FACILITIES	HSY	РЈН		
Incineration	Vantaan Energia Oy / Contract co-operation	Tammervoima Oy / Joint venture company		
Composting/Digestion	Composting plant, digester under construction	Sewage composting, biowaste composting, digester in design process		
Final disposal	One landfill operation	Two landfills in operation		
Landfill gas recovery	Landfill in operation plus two closed landfills	Landfill in operation plus two closed landfills		
External treatment services	Metal recovery from incineration bottom ash, Recyclables recovery, Hazardous waste services	Metal recovery from incineration bottom ash, recyclables recovery, hazardous waste services		

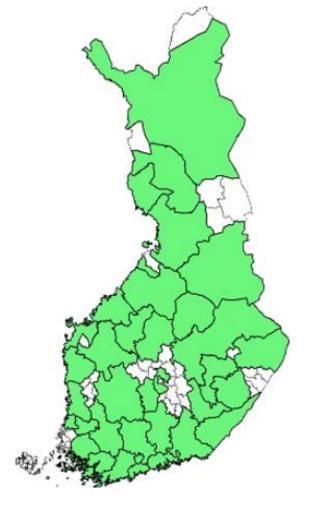
LOGISTICS - COLLECTION, PICK UP AND TRANSPORT

PARAMETER/2013	HSY/Mixed waste	HSY/Biowaste	PJH/Mixed waste	PJH/Biowaste
Number of contract areas, pcs	50	12	60	11
Number of contractors, pcs	10	4	12	5
Empties of collection equipments, pcs/year avg empties/day	5 609 466 21 575	1 154 902 4 440	2 360 000 9075	590 000 227 0
Pick up fee €/pick up/equipment	Bin 600 – 660 ltr 8 – 9,5 € + VAT Deep cont. (5 m3) 75 – 90 € + VAT	Bin 240 ltr 5,5 – 7,75 € + VAT Deep cont. (0,8 m3) 35 – 40 € + VAT	BIN 600 – 660 ltr 7,95 € + VAT Deep cont. (5 m3) 69 € + VAT	Bin 240 ltr 3,95 € + VAT Deep cont. (0,8 m3) 24,25 € + VAT



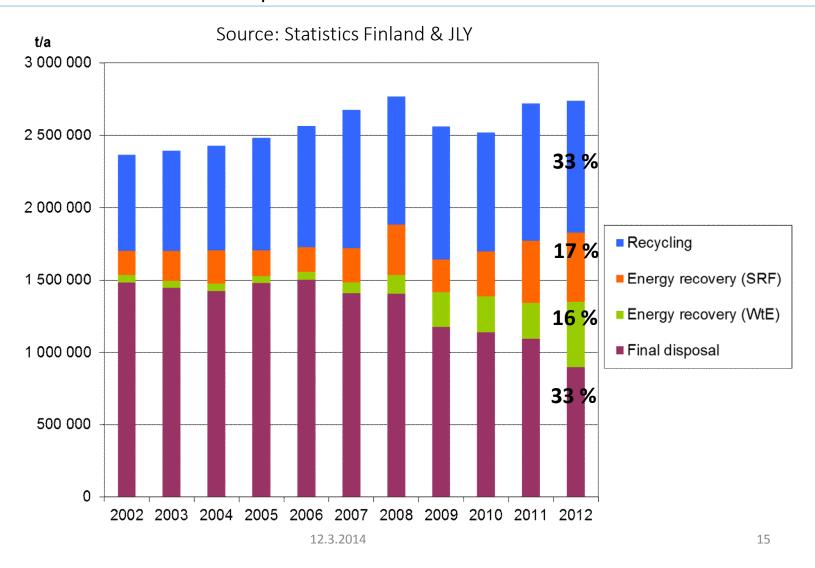
JLY — Finnish Solid Waste Association

- " Founded 1996
- 35 regional municipal waste management organisations
 - Cover 270 municipalities, about 5,2 million inhabitants (95 %)
 - Average region size appr. 140 000 inhabitants
 (30 000 1 000 000)
- Associated members (universities, consultants and other companies)
- " JLY main activities
 - Lobbying and co-operation
 - Research and development
 - Communication
 - Education and events
- Staff 6 + 1 (part-time)
- " Member of ISWA, MWE, CEWEP
- " www.jly.fi

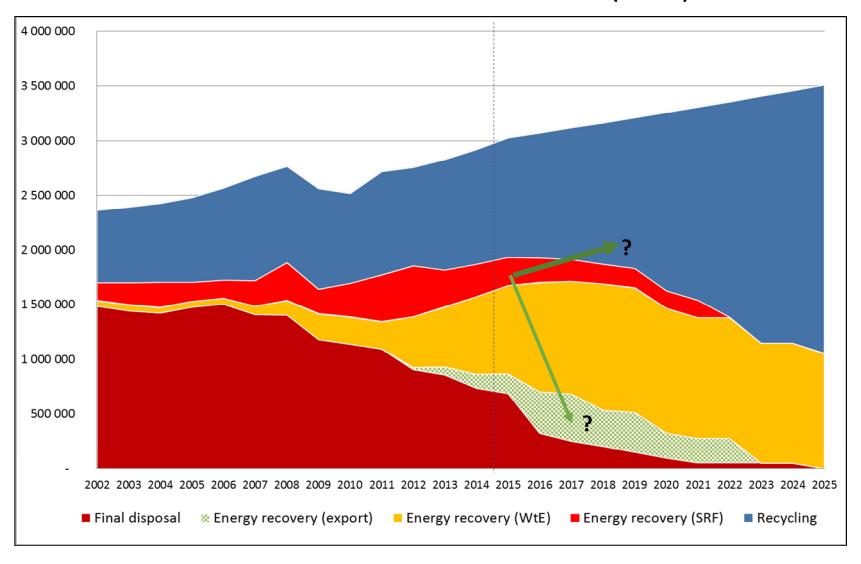


12.3.2014 14

Municipal Solid Waste 2002-2012



MSW scenario 2002-2025 (t/a)



THANK YOU!